

#### Truck and Trailer Inspection Workshop

#### Inspection Workshop



This inspection workshop is intended to help you recognize trucks and trailers that have been compromised for the purpose of smuggling terrorists, terrorist weapons and contraband.

The methods used within this handout do not supersede company policies and procedures regarding security at the workplace.

If suspicious cargo and/or contraband is detected, immediately notify your Supervisor. Contact the proper authorities and U.S. Customs & Border Protection, as warranted.

1-800-Be-Alert



## **Inspection Workshop**

The inspection workshop will cover:







#### Policies and Procedures...


Inspection processes should be conducted at key points throughout the supply chain:

\* The more locations these inspections are conducted, the higher level of security your shipment will have.

#### Conveyance Security Criteria...



**Conveyance Inspection Procedures:** 





Southern Border

#### 17-Point Truck & Trailer Inspection

- 1. Bumper
- 2. Engine
- 3. Tires (truck & trailer)
- 4. Floor (inside truck)
- 5. Fuel Tanks
- 6. Cab/ Storage Compartments
- 7. Air Tanks
- 8. Drive Shafts
- 9. Fifth Wheel
- 10. Outside/ Undercarriage
- 11. Outside/ Inside Doors
- 12. Floor (inside trailer)
- 13. Side Walls
- 14. Front Wall
- 15. Ceiling/Roof
- 16. Refrigeration Unit 17. Exhaust



17-Point Truck & Trailer Inspection

<u>Truck</u> <u>Trailer</u>







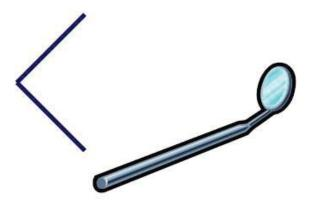
Container, Box, Ro-Ro, etc.

# 1.) Bumper





<u>Flashlight</u>



Inspection Mirror

# 2.) Engine





Engine Off Use Mirror





**Check Compartments** 

Remove Filter

# 3.) Tires







Check Spare

# 4.) Floor (inside truck)




Check / No People Inside



<u>Lift Carpet / New Repairs</u>

#### 5.) Fuel Tanks





Tap / Void Sound

Use Flashlight / Look Inside

#### 6.) Cab / Storage Compartments





Inside / Outside

Keep Locked

## 7.) Air Tanks







Trailer / Weld Marks

#### 8.) Drive Shafts





Repairs / New Paint

Tap Test / Hollow Sound

#### 9.) Fifth Wheel



**Check Empty Spaces** 



Battery Area / Secure

## 10.) Outside / Undercarriage



Use Mirror / Inside Lip



Rear Lights / Check Area

#### 11.) Outside / Inside Doors



Check Locking Mechanism

**Bolts / Rivets Secure** 





Door Hinges / Secure

Repairs / Weld Marks

## 12.) Floor (inside trailer)





Flat / Not Lifted

Planks / Bolted Down

#### 13.) Side Walls



Check New / Loose Panels

Use Light / Look Inside

# 14.) Front Wall







Measure Length / False Wall

## 15.) Ceiling / Roof

Ceiling

Measure Height / Floor



New Rivets / Repairs

#### 16.) Refrigeration Unit





Open Doors / Check Inside

Use Light / Unit Off!

## 17.) Exhaust





Taped Packages / Rope

Not Loose / HOT!!!

#### Tires:





Steel Compartment / Cocaine One Tire / Multiple Use Air Tanks:






Weld Mark / Looks Rusty One Kilo / Cocaine Batteries:



Hollowed-Out Compartments / Marijuana

#### Fifth Wheel:






#### Top Cover Loose / Not Wired Cocaine Concealed Inside Fifth Wheel:







<u>Different Bolts / Loosen Hasp Check Handles / Rivet Secure Putty Inside Door / Unusual</u>

# Floor (inside trailer):



False Compartment / 550 lbs. Cocaine



Empty Trailer / 3,000 lbs. Cocaine

#### Side Walls:



Refrigerated Trailer



Both Walls / Marijuana

# Ceiling / Roof:



False Refrigerated Trailer Ceiling / Marijuana



False Trailer Roof / Orginal Rivets Removed

Inspection Documentation:



Affixing Seals:

